







RS 232 Serial Interface Port

- Send operational information to Building Management System (BMS)
- Optional zero volt exhaust and alarm contact



ESCO











Sentinel™ Gold Microprocessor Controller

- Displays all safety information on one screen
- Centered and angled down for easy reach & viewing
- Selectable Quickstart mode for fast operation



Curved Corner & Glass Side

- Large corner radius for easy cleaning
- Easy to reach service fixture and outlets
- Stainless steel side wall is available (AC2-S and AC2-D variant)



Divided Work Tray

- Easy to lift and clean
- Single-piece recessed tray is available (AC2-S and AC2-D variant)



Raised Arm Rest -

- Helps prevent grille blocking
- Comfortable working posture



Removable Paper Catch

- Easy to clean
- Optional pre-filter can be fitted



Esco Airstream Class II has been certified by PHE / Public Health England (formerly HPA) for compliance to EN 12469




- Airflow Sensor

- Monitors real-time airflow for safety
- Alert the user if airflow is insufficient

Energy Efficient DC ECM Motor

- The most energy efficient Class II Biosafety Cabinet in the world
 70% Energy savings compared to AC motor
- Stable airflow, despite building voltage fluctuations & filter loading
- Night Setback mode to further reduce power consumption by 60%





Standards Compliance	Biosafety Cabinet	Air Quality	Filtration	Electrical Safety
	EN 12469, Europe SANS 12469, South Africa	ISO 14644.1 Class 3, Worldwide JIS B9920 Class 3, Japan JIS BS5295, Class 3, Japan	EN-1822 (H14), Europe IEST-RP-CC001.3, USA IEST-RP-CC007, USA IEST-RP-CC034.1, USA	IEC 61010-1, Worldwide EN 61010-1, Europe UL 61010-1, USA CAN / CSA-22.2, No.61010-1


0

4 hours



8 hours 12 hours 16 hours 20 hours 24 hours

Contact Time in Hours



Cabinet Filtration System

- Ambient air is pulled through front grille to create inflow, without going into the work surface. Inflow is joined by half of the downflow, to create front air curtain that is fine-tuned to create a large performance envelope. The combined air stream travels through the back air column towards the blower.
- Approximately 1/3 of the air in the common plenum is exhausted through the ULPA filter to the room. The remaining 2/3 of the air is passed through the downflow ULPA filter and into the work area as a vertical laminar flow air to create ISO Class 3 work surface and prevents cross contamination.
- Near the work surface, the downflow splits. About Half goes to the front grille, and half goes to the rear grille. A small portion enters the the side capture zones to prevent dead air corners (small blue arrows).
- The design was optimized to give large performance envelope, that provides operator and product protection at wide Inflow and Downflow variation from the Nominal point.

0.80 0.70 0.60 0.50 0.40 0.30 0.20 0.10

0.20 0.30 0.40

Downflow (m/s)

Performance Envelope of AC2 G3

- Nominal Airflow
- Personnel / Product Protection

0.10

- Area of Personnel / Product Protection
- ▲ No Personnel /
 Product Protection

0.50

0.60

Area of no Personnel / Product Protection

LCD simultaneously displays time, airflow & sash status, inflow and downflow velocities, and status remarks.

Unfiltered / potentially contaminated air

ULPA-filtered air

Room air / Inflow air

Multi Language: English, French, German, Spanish, Italian. Diagnostics button, to easily check the cabinet operating parameters and assist servicing.

MICROPROCESSOR CONTROL SYSTEM

Large touchpad control buttons provide good tactile feedback. -Color coded LED: green for fan; blue for FL lights and outlets; and orange for UV lamp. Programmable UV light timer extends UV lamp life.

ESCO.

Esco AC2 Airflow: OK I: 0.45 m/s Socket: ON 15:34 Sash: 0K D: 0.30 m/s

Sentinel • GOLD

SETDIAGNOSTICS





Accessories and Options

Esco offers a variety of options and accessories to meet local applications. Contact Esco or your local Sales Representative for ordering information.

Support Stands

4

- Fixed height, available 711 mm (28") or 864 mm (34"), with leveling feet or casters
- Telescoping height, with leveling feet, 660 mm to 960 mm (26" to 37.8"), 25 mm (1") increment
- Telescoping height, with casters, 660 mm to 880 mm (26" to 34.6"), 25 mm (1") increment
- Electric adjustable height, 711 mm to 864 mm (28" to 34"), with leveling feet or casters

Electrical Outlets

- European / Worldwide style
- Available in Type C, D, E, F, G, H, I
- North American style
- European / Worldwide style

Cabinet Accessories

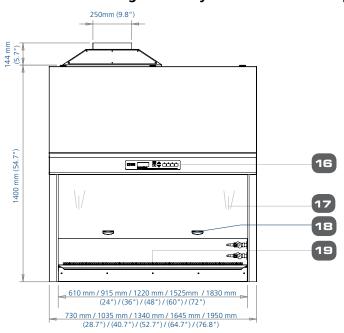
- Germicidal UV lamp, 253.7 nm wave, with timer to optimize lamp life and specific species exposure need
- PVC arm rest, for operator comfort, easy-to-clean. 712 mm (28") size.
- Ergonomic lab chair, laboratory grade, ISO Class 5 rated; alcohol resistant, 395 to 490 mm (15.6" to 19.3") height.
- Ergonomic foot rest, for proper posture, adjustable height, anti-skid coating, chemical resistant finish.
- Stainless steel IV bar with hooks, max load 6 Kg (13 lbs) total.



AC2-S variant, with stainless steel side wall and single-piece recessed tray



Model AC2 Biological Safety Cabinet Technical Specifications

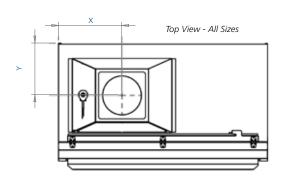


10 11 12 13 14 15 580 mm (22.8") 753 mm (29.6") 810 mm (31.9")

- 1. DC ECM Blower
- 2. Second blower, for exhaust (AC2-D & AC2-G)
- 3. Downflow ULPA / H14 Filter
- 4. UV Lamp (optional)
- 5. Removable paper catch (with optional pre-filter)
- 6. Exhaust Collar (optional)
- 7. Exhaust ULPA / H14 Filter

- 8. Electrical Panel
- 9. Curved Front Panel
- 10. Angled down LCD and control panel
- 11. T5 Fluorescent lamps
- 12. IV Bar Retrofit Kit provision
- 13. Electrical outlet Retrofit Kit provision (1 on each side)
- 14. Service Fixture Retrofit Kit Provision (2 on each side)
- 15. Ergonomic Dual Posture Stainless Steel Arm Rest
- 16. Esco Sentinel™ Gold microprocessor control system
- 17. Tempered Glass Sliding Sash Window
- 18. Ergonomic sash handle
- 19. Stainless Steel Work Tray (available in single and multi pieces)

Optional Exhaust Collar Positions for Thimble-Ducting for AC2 Models



Cina	2	3	4	5	6	ft
Size	0.6	0.9	1.2	1.5	1.8	m
Х	233	331	408	560	560	
Y	334	334	334	334	326	mm
Х	9.2	13	16	22	22	inahaa
Y	13.1	13.1	13.1	13.1	12.8	inches

Putting Your Needs First Airstream® Offers the Most Complete Class II Cabinet Range						
Airstream Product	E-Series	E-Series G-Series		D-Series		
Side Wall	Tempered Glass Increases Visibility and Prevents the Operator from Experiencing a "Boxed-In" Sensation		Single-Piece Stainless Steel with Coved Corners for Cleanability. Side Capture Zones and Negative Pressure Side Walls Optimize Containment.			
Work Tray	Multi-Piece,	Multi-Piece, Autoclavable		Single-Piece Stainless Steel, Spill Retaining		
Fan System	Single blower for Inflow and Downflow. Energy Efficient and Cost Effective	Dual blowers for Inflow and downflow. Redundant System Provides Protection in Case of Fan Failure	Single blower for Inflow and Downflow. Energy Efficient and Cost Effective	Dual blowers for Inflow and downflow. Redundant System Provides Protection in Case of Fan Failure		
Exhaust Filter	Single ULPA Filter >99.999% Efficient, Cost Effective	Dual ULPA Filters, >100.000x Better Protection than Single Filter System	Single ULPA Filter >99.999% Efficient, Cost Effective	Dual ULPA Filters, >100.000x Better Protection than Single Filter System		
Size Available	0.6 m (2'), 0.9 m (3'), 1.2 m (4'), 1.5 m (5'), 1.8 m (6')	1.2 m (4'), 1.8m (6')	0.6 m (2'),0.9 m (3'), 1.2 m (4'), 1.5 m (5'), 1.8 m (6')	1.2 m (4'), 1.8 m (6')		

Comprehensive Performance Testing At Esco



Every Airstream AC2 model manufactured by Esco is individually tested, documented by serial number and validated with the following test methods:

- Inflow and downflow velocity
- PAO aerosol challenge for filter integrity
- Airflow pattern visualization
- Electrical safety to IEC61010-1
- Additional KI-Discus containment and microbiological testing are performed on statistical sampling basis.





5

		TECHNICAL	L SPECIFICATIOI	NS			
Glass Side: 230 V, 50/60 Hz		AC2-2E8	AC2-3E8	AC2-4E8	AC2-5E8	AC2-6E8	
Glass Side: 115 V, 50/60 Hz Stainless Steel Side: 230 V, 50/60 Hz		AC2-2E9	AC2-3E9	AC2-4E9	AC2-5E9	AC2-6E9	
		AC2-258	AC2-3S8	AC2-4S8	AC2-5S8	AC2-6S8	
Stainless Steel Sid	le: 115 V, 50/60 Hz	AC2-2S9	AC2-3S9	AC2-4S9	AC2-5S9	AC2-6S9	
Nominal Size		2 ft / 0.6m	3 ft / 0.9 m	4 ft / 1.2 m	5 ft / 1.5 m	6 ft / 1.8 m	
- 1011111a. 5120	Width	730 mm (28 ¾")	1035 mm (40 ¾ ")	1340 mm (52 ¾ ")	1645 mm (64 ¾ ")	1950 mm (76 ¾")	
External Dimensions	Depth without arm rest	753 mm (29 ½")					
(W x D x H)	Depth with arm rest	810 mm (32 ")					
	Height	1400 mm (54 ¾ ")					
	Width	610 mm (24")	915 mm (36")	1220 mm (48")	1525 mm (60")	1830 mm (72")	
Gross Internal Dimensions	Depth	, ,	, ,	580 mm (22 ¾")	, ,		
(W x D x H)	Height	660 mm (26")					
Usable Work Area		0.27 m² (2.9 sq.ft.)	0.42 m² (4.5 sq.ft.)	0.56 m ² (6.1 sq.ft.)	0.71 m ² (7.63 sq.ft.)	0.86 m² (9.2 sq.ft	
Tested Opening				175 mm (7")	<u> </u>	·	
Working Opening		190 mm (7 ½")					
Average Airflow	Inflow	0.45 m/s (90 fpm)					
Velocity	Downflow	0.30 m/s (60 fpm)					
	Inflow	173 cmh (102 cfm)	259 cmh (152 cfm)	346 cmh (204 cfm)	432 cmh (254 cfm)	519cmh (305 cfn	
	Downflow	369 cmh (217 cfm)	553 cmh (325 cfm)	738 cmh (434 cfm)	922 cmh (543 cfm)	1107 cmh (657 cfi	
	Exhaust	173 cmh (102 cfm)	259 cmh (152 cfm)	346 cmh (204 cfm)	432 cmh (254 cfm)	519cmh (305 cfm	
Airflow Volume	Required Exhaust With Optional Thimble Exhaust Collar	260 m³ /h (153 cfm)	320 m³ /h (189 cfm)	538 m³ /h (317 cfm)	615 m³ /h (362 cfm)	823 m³ /h (485 cfr	
	Static Pressure For Optional Thimble Exhaust Collar	28 Pa / 0.11 in H ₂ O	29 Pa / 0.11 in H ₂ O	31 Pa / 0.12 in H ₂ O	35 Pa / 0.14 in H ₂ O	47 Pa / 0.18 in H ₂	
			>99.999% at 0.1 to 0	.3 micron, ULPA as per I	EST-RP-CC001.3 USA		
ULPA Filter Typical Effic	iency	>99.999% at MPPS, H14 as per EN 1822 EU					
	NSF / ANSI 49	56.3	56.6	58.7	58.2	59.4	
Sound Emission*	EN 12469	51.0	52.0	53.5	53.6	55.7	
Fluorescent Lamp Inten	sity (lux)	859	1279	1404	1227	1384	
Fluorescent Lamp Inten	nsity (ft-cd)	80	119	130	114	129	
Main body		1.2 mm (0.05") 18 gauge electro-galvanized steel with white oven-baked epoxy-polyester Isocide™ antimicrobial powder-coated finish					
Cabinet Construction	Work Zone	1.5 mm (0.06") 16 gauge stainless steel, type 304, with 4B finish					
	Side Walls (E Series)	UV absorbing tempered glass, 5 mm (0.2"), colorless and transparent					
Side Walls (S Series)			1.5 mm (0.06") 16 gauge stainless steel, type 304, with 4B finish				
Electrical	Cabinet Full Load Amps (FLA)	1.8	3.5	3.7	4.3	5.5	
	Heat Load (BTU / Hr)	324	447	580	717	966	
Nominal Power Consumption (W)		95	131	160	210	283	
Net Weight **		116 Kg (256 lbs)	173 Kg (381 lbs)	230 Kg (507 lbs)	288 Kg (635 lbs)	346 Kg (763 lbs	
Shipping Weight **		143 Kg (315 lbs)	214 Kg (472 lbs)	285 Kg (628 lbs)	356 Kg (785 lbs)	428 Kg (944 lbs)	
Shipping Dimensions, Maximum (W x D x H) r	nm**	850 x 820 x 1760	1120 x 820 x 1760	1450 x 820 x 1760	1720 x 820 x 1760	2050 x 820 x 176	
Shipping Volume, Maxi	mum **	1.23 m ³	1.62 m³	2.09 m³	2.48 m³	2.96 m³	

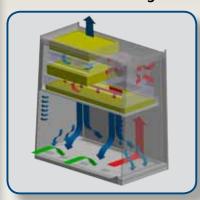
^{*} Noise reading in open field condition / **anechoic** chamber. Noise reading in **normal room varies** by room size, layout, and background noise, but may reach roughly 3-4 dBA above these values.

** Cabinet only, excludes optional stand.



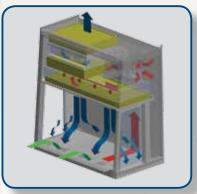
	TECHNIC	AL SPECIFICATIONS				
Glass Side: 230 V, 50/60 Hz Stainless Steel Side: 230 V, 50/60 Hz		AC2-4G8	AC2-6G8			
		AC2-4D8	AC2-6D8			
Nominal Size		4ft / 1.2 m	6ft / 1.8 m			
	Width	1340 mm (52 ¾")	1950 mm (76 ¾")			
External Dimensions (W x D x H)	Depth without arm rest	753 mm (29 ½")				
	Depth with arm rest	810 mm (32")				
	Height	1400 mm (54 ¾")				
Gross Internal	Width	1220 mm (48")	1830 mm (72")			
Dimensions	Depth	580 mm (22 ¾")				
(W x D x H)	Height	660 mm (26")				
Usable Work Area		0.56 m² (6.1 sq.ft.) 0.86 m² (9.0 sq.ft.)				
Tested Opening		175mi	m (7")			
Working Opening		190 mm	ı (7 ½")			
Average Airflow	Inflow	0.45 m/s (90 fpm)				
Velocity	Downflow	0.30 m/s (60 fpm)				
	Inflow	346 cmh (588 cfm)	519 cmh (881 cfm)			
	Downflow	738 cmh (1254 cfm)	1107 cmh (1880 cfm)			
Airflow Volume	Exhaust	346 cmh (588 cfm)	519 cmh (881 cfm)			
Airflow Volume	Required Exhaust With Optional Thimble Exhaust Collar	538 m³ / h (317 cfm)	823 m³ / h (485 cfm)			
	Static Pressure For Optional Thimble Exhaust Collar	31 Pa / 0.12 in H ₂ O	47 Pa / 0.18 in H ₂ O			
ULPA Filter Typical Effic	iency	>99.999% at 0.1 to 0.3 micron, ULPA as per IEST-RP-CC001.3 USA				
02.711.11ca 1, predi 2111c		>99.999% at MPPS, H14 as per EN 1822 EU				
Sound Emission*	NSF / ANSI 49	61.3 dBA	62.5 dBA			
Journa Errission	EN 12469	58.3 dBA	59.5 dBA			
Fluorescent Lamp Inten	sity (lux)	1400				
Fluorescent Lamp Inten	sity (ft-cd)	130				
	Main body	1.2 mm (0.05") 18 gauge electro-galvanized steel with white oven-baked epoxy-polyester Isocide™ antimicrobial powder-coated finis				
Cabinet Construction	Work Zone	1.5 mm (0.06") 16 gauge stainless steel, type 304, with 4B finish				
	Side Walls (G-Series)	UV absorbing tempered glass, 5 mm (0.2"), colorless and transparent				
	Side Walls (D-Series)	1.5 mm (0.06") 16 gauge stainle	ess steel, type 304, with 4B finish			
Electrical	Cabinet Full Load Amps (FLA)	9.6 A	11.0 A			
	Heat Load (BTU / Hr)	905	1230			
Nominal Power Consumption		265 W	360 W			
Net Weight **		240 Kg (529 lbs) 366 Kg (807 l				
Shipping Weight **		295 Kg (650 lbs)	448 Kg (988 lbs)			
Snipping Weight **						
Shipping Weight ** Shipping Dimensions, Maximum (W x D x H) r	nm**	1450 x 820 x 1760	2050 x 820 x 1760			

AC2-D Airflow Diagram



- ULPA-filtered air
- Unfiltered / potentially contaminated air
- Room air / Inflow air

AC2-G Airflow Diagram



- ULPA-filtered air
- Unfiltered / potentially contaminated air
- Room air / Inflow air
- * Noise reading in open field condition / **anechoic** chamber. Noise reading in **normal room varies** by room size, layout, and background noise, but may reach roughly 3-4 dBA above these values.

 ** Cabinet only, excludes optional stand.





ART Equipment Biological Safety Cabinets CO, Incubators Cold Storage **Compounding Pharmacy Equipment** Containment / Pharma Products **Ductless Fume Hoods** Lab Animal Research Products **Laboratory Fume Hoods Laboratory Incubators Laboratory Ovens Laminar Flow Cabinets Laboratory Freeze Dryers PCR Cabinets PCR Thermal Cyclers Powder Weighing Balance Enclosures**

The Esco Group of Companies is a global life sciences tools provider with sales in over 100 countries. The group is active in lab equipment, pharma equipment and medical devices. Manufacturing facilities are located in Asia and Europe. R&D is conducted worldwide spanning the US, Europe and Asia. Sales, service and marketing subsidiaries are located in 12 major markets including the US, UK, Singapore, Japan, China and India. Regional distribution centers are located in the US, UK, and Singapore.

Life Science • Chemical Research • Assisted Reproductive Technology (ART) • Pharmaceutical Equipment • General Equipment



WORLD CLASS. WORLDWIDE.

Esco Technologies, Inc. • 2940 Turnpike Drive, Units 15-16 • Hatboro, PA 19040, USA Toll-Free USA and Canada 877-479-3726 • Tel 215-441-9661 • Fax 215-441-9660 us.escoglobal.com • usa@escoglobal.com

Esco Micro Pte. Ltd. • 21 Changi South Street 1 • Singapore 486 777 Tel +65 6542 0833 • Fax +65 6542 6920 • mail@escoglobal.com www.escoglobal.com

Esco Global Offices | Manama, Bahrain | Beijing, China | Chengdu, China | Guangzhou, China | Shanghai, China | Bangalore, India Delhi, India | Mumbai, India | Jakarta, Indonesia | Osaka, Japan | Kuala Lumpur, Malaysia | Melaka, Malaysia | Manila, Philippines Singapore | Seoul, South Korea | Salisbury, UK | Philadelphia, PA, USA | Hanoi, Vietnam







